#### Assembly instructions

#### Actual product size



Item number	Fabric name	Fabric composition	
308301	Opulence Velvet Steel		
600103	Opulence Velvet Charcoal	100 % Polyester	

#### **IMPORTANT – RETAIN FOR FUTURE REFERENCE**

Producted in China for Next Retail Ltd. 2019–V1

## Need Help

With: Assembly instructions Missing or damaged Parts

CALL: 0333 777 8999



Assembly instructions

# **BEFORE YOU START**

## Warnings

We suggest you retain these instructions for future reference. Keep fittings out of children's reach and keep children well away from the construction area.

This product should only be used on firm, level ground. Please periodically check all fittings and re-tighten as necessary.

Please do not jump or stand on your furniture.

Avoid exposing the furniture to excessive heat or direct sunlight as this can cause deterioration of the colour.

Unwrap all packaging materials and place the components on top of the carton box or on a clean floor to protect it from damage.

#### Do's

We suggest you spend a short time reading through this leaflet before you start.

When you are ready to start, make sure that you have the right tools and plenty of space.

Unwrap all packaging materials and place the components on a clean surface to protect it from damage.

We recommend that the packaging is used to protect the surfaces during assembly.

Carefully check that you have all the parts before beginning assembly

Due to the size of the product we recommend that it is assembled in the room intended for use.

Ensure the product is fully assembled as illustrated and all fixings are fully tightened before use.

Lift your bed when moving it, never drag it. Please check that the center support rail is securely fixed in place.

When adjusting the support legs ensure that the foot is set 5-10 mm from the floor surface without the mattress in place. When in use the legs will create the required support for the product.

To clean your item, please use a vacuum or lightly brush clean.

### Don'ts

Do not drag or pull your furniture.

Never allow any kind of liquid to remain on your furniture. Absorption can cause materials to warp or finishes to de-laminate

#### Number of people required to assemble

Two persons are required to assemble this item.

#### Time to assemble



### **Missing parts**

If you are missing any fixtures and fittings for your product please contact our customer service team on 0333 777 8999 and they will be happy to arrange for a replacement to be sent to you free of charge.

#### Home service technicians

If you have a fault with your product please contact our customer service team on 0333 777 8999. If you have had the product for 28 days or less you may be offered a replacement, refund or for a fully trained home service technician to visit your home to assess the fault and repair the product where possible. If you have had the product for more than 28 days we will send an independant home service technician to review and repair the product where possible and recommend further action.

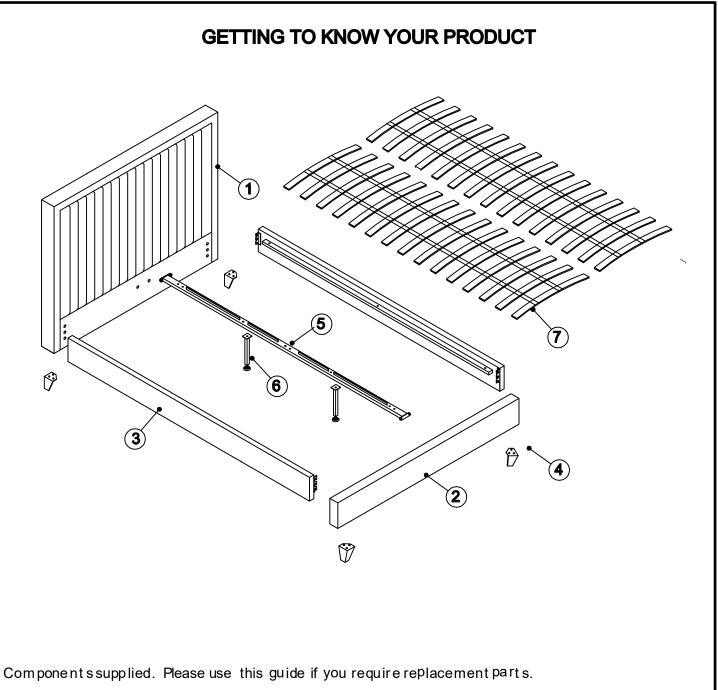
### You can write to us at

Home Customer Services Next Retail Ltd, Desford Road, Leicester, LE19 4AT

To View our full furniture range please visit www.next.co.uk



Assembly instructions

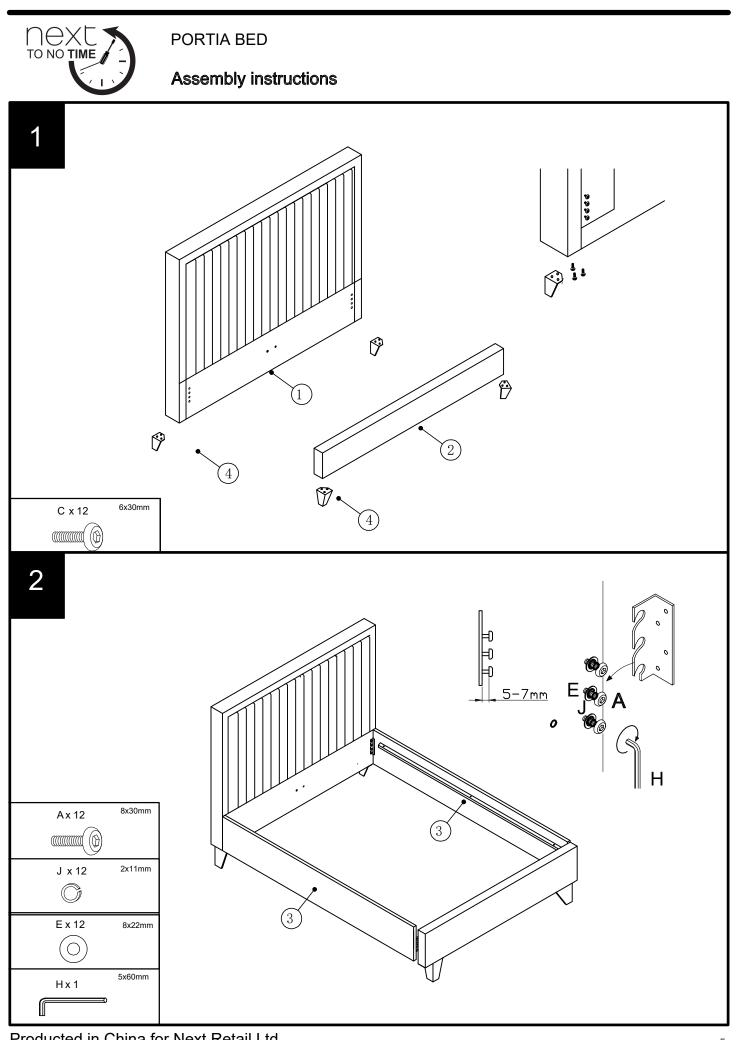


Ref	Dimension	Visual	QtУ	Ref	Dimension	Visual	QtУ
1	Double: 144x117cm King: 159x117cm Super King: 189x117cm		1	5	Double: 194 x 4cm King: 204 x 4cm Super King: 204 x 4cm	<u> </u>	1
2	Double : 144x17cm King: 159x17cm Super King: 189x17cm	<u> </u>	1	6	22 x 2.5cm		2
3	Double: 194x17 cm King: 204x17 cm Super King: 204x17 cm		2	7	Double: 180 x 68cm King: 190 x 75.6cm		2
4	95 x 80 c m	Ŵ	4		Super King190 x 90cm	-00000000000000000000000000000000000000	

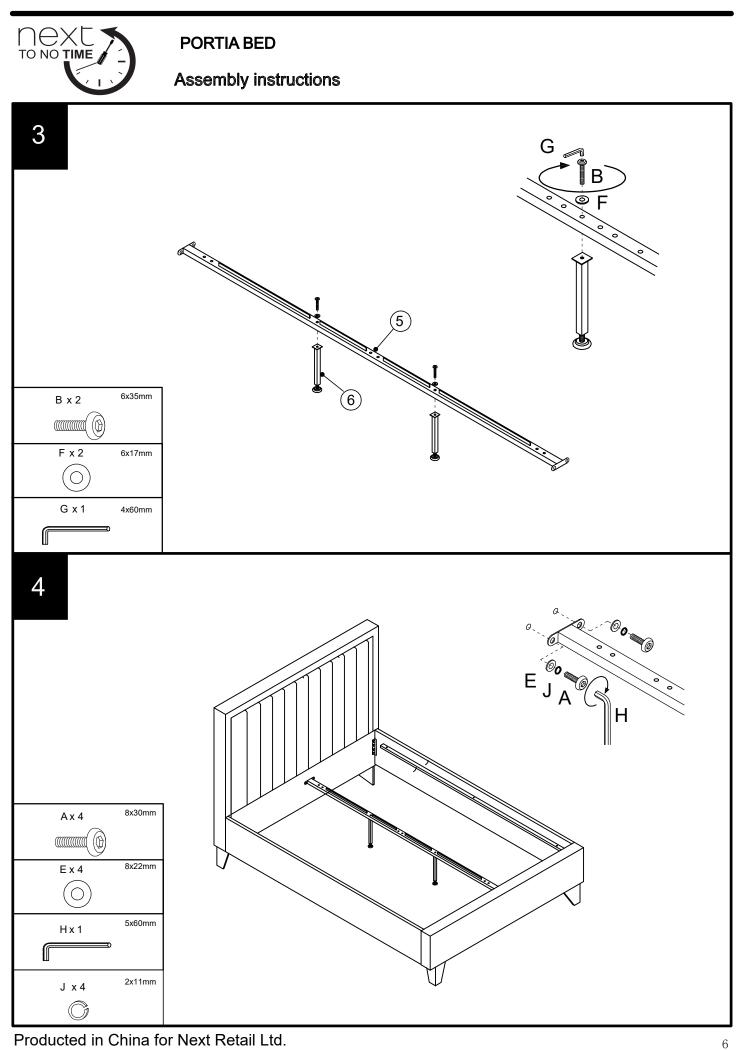


## Assembly instructions

- ixtu supp	res and fittings lied (actual size	e)		mm 10 20 30 40 50 60 70 80 90 100 110 120 130			
_	Dimension		Spare				
A	8 x 30mm	14	2				
в	6 x 35mm	2	1				
с	6 x 30mm	12	2				
D	8 x 25mm	8	1				
E	8 x 22mm	16	2				
F	6 x 17mm	2	2				
G	4 x 60mm	2	N/A				
н	5 x 60mm	2	N/A				
1	65 x 56mm	4	1	$ \left  \begin{array}{cccccccccccccccccccccccccccccccccccc$			
J	2 x 11mm	16	N/A				
oducted in China for Next Retail Ltd.							



Producted in China for Next Retail Ltd. 2019-V1



2019-V1

