# BEFORE YOU GET STARTED...

We're confident you'll love your gorgeous new Next furniture. However, it's worth making absolutely certain before you put it all together. So, let's quickly run through these three steps:

## 1. COLOUR

Make sure you're happy with the colour No need to unpack everything, just check the first component.

## 2. PROTECTIVE PACKAGING

If you're happy, then it's time to get opening! Start by laying everything out on the protective packaging – this will prevent anything getting scratched.

## **3. PARTS PAGE**

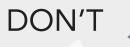
Finally, double check you have all the pieces by referencing the parts page of the instructions.

## TIPS FOR RETURNS

Not completely happy with the product? No problem. We just need everything back in the original packaging, so follow the steps below and this will ensure a super-smooth returns process and no delay to your refund.

## DO 🔽

- Check everything is there (the 'parts page' is a handy checklist).
- Pop all the loose fittings and fixtures into the packaging provided or tie them up in a plastic bag.
- Wrap all the big components back up in the original protective packaging.
- Close up the box and seal it securely (don't be afraid to use plenty of tape).





- Leave anything assembled all components should be dismantled and separately packed.
- Put loose fixtures and fittings straight into the box.
- Throw it back in the box carelessly as it may get damaged.



Then just give us a call on 0333 777 8999 and we'll sort out a pick up time for you.

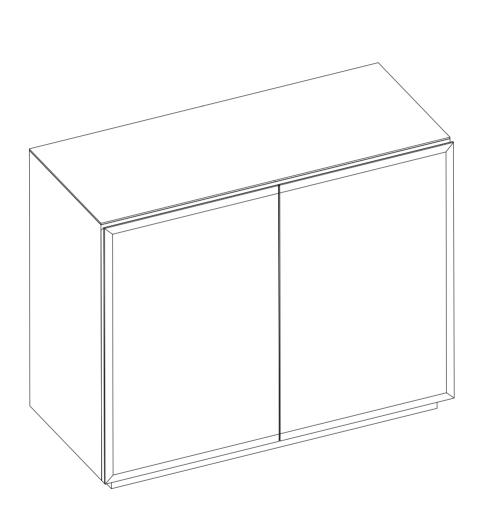
# next

#### SLOANE GREY SMALL SIDEBOARD 938942

Assembly instructions

#### Actual product size

H72.5xW90.5xD40cm





With: Assembly instructions Missing or damaged parts

CALL: 0333 777 8999

#### IMPORTANT- RETAIN FOR FUTURE REFERENCE

### Next SLOANE GREY SMALL SIDEBOARD 938942

Assembly instructions

## **BEFORE YOU START**

#### Warnings

We suggest you retain these instructions for future reference.

Keep fittings out of children's reach and keep children well away from the construction area.

This product should only be used on firm, level ground.

Please periodically check all fittings and re-tighten as necessary.

Please do not sit or stand on your furniture.

Avoid exposing the furniture to excessive heat or direct sunlight as this can cause deterioration of the colour.

Unwrap all packaging materials and place the components on top of the carton box or on a clean floor to protect it from damage.

#### Do's

We suggest you spend a short time reading through this leaflet before you start.

When you are ready to start, make sure that you have the right tools and plenty of space.

Unwrap all packaging materials and place the components on a clean surface to protect it from damage.

We recommend that the packaging is used to protect the surfaces during assembly.

Carefully check that you have all the parts before beginning assembly.

Due to the size of the product we recommend that it is assembled in the room intended for use.

Ensure the product is fully assembled as illustrated and all fixings fully tightened before use.

When cleaning glass panels use a damp cloth with washing up liquid or soft soap if necessary. Do not use washing powders or any other substances containing abrasives since these substances scratch glass panel.

The glass used in this product is toughened and complies with BS EN 14749.

## PRODUCT SUPPLIED WITH WALL FIXING

#### STRAPS

#### Don'ts

Do not drag or pull your furniture

Do not use silicone based furniture polish. Silicone in furniture polishes can break down the finish.

Do not place very hot or very cold items on the glass surface, unless adequately thick table mats or coasters are used to prevent such items from coming into contact with the glass.

Do not use glass as a chopping surface. Do not strike the glass with hard or pointed items.

If the glass is chipped or broken, stop using the product and consult the supplier.

#### **Missing parts**

If you are missing any fixtures and fitting for your product please contact our customer service team on 0333 777 8999 and they will be happy to arrange for a replacement to be sent to you free of charge.

#### Home service technicians

If you have a fault with your product please contact our customer service team on 0333 777 8999. If you have had the product for 28 days or less you may be offered a replacement, refund or for a fully trained home service technician to visit your home to assess the fault and repair the product where possible. If you have had the product for more than 28 days we will send an independent home service technician to review and repair the product where possible and recommend further action.

#### You can write to us at

Home Customer services Next Retail Ltd, Desford Road Leicester LE19 4AT

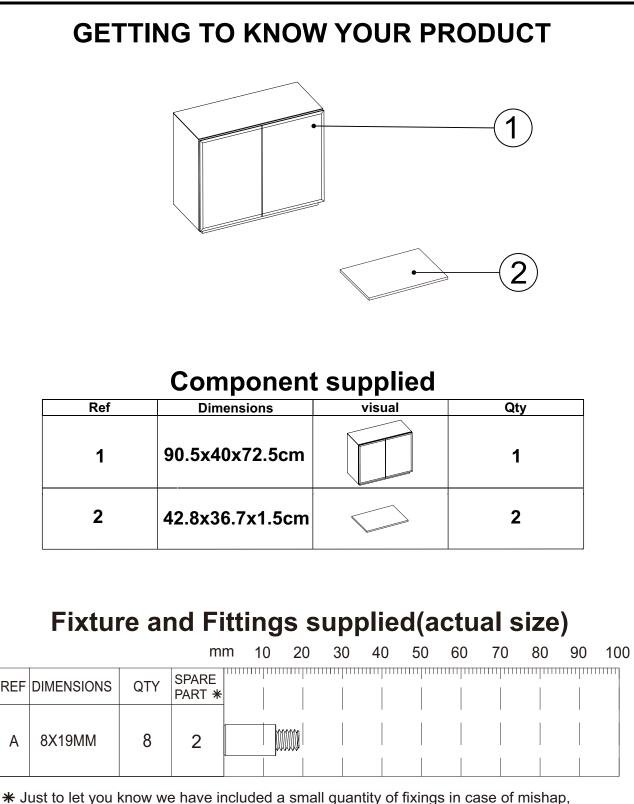
## To view our full furniture range please visit www.next.co.uk



## SLOANE GREY SMALL SIDEBOARD

938942

Assembly instructions

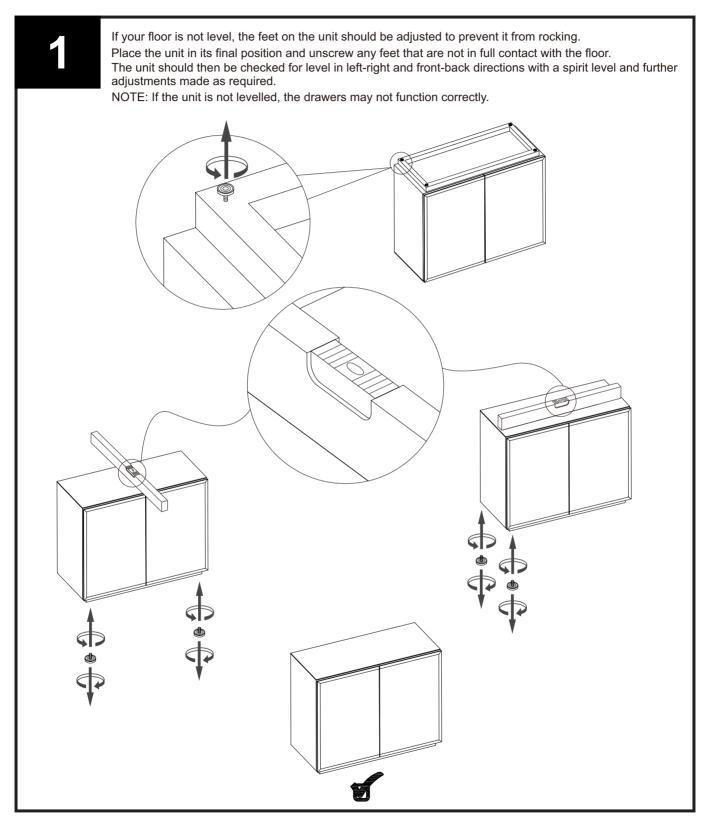


so don't worry if you've got a few left when you've finished.

Produced in China for Next Retail Ltd.

## Next Sloane Grey Small Sideboard 938942

Assembly instructions

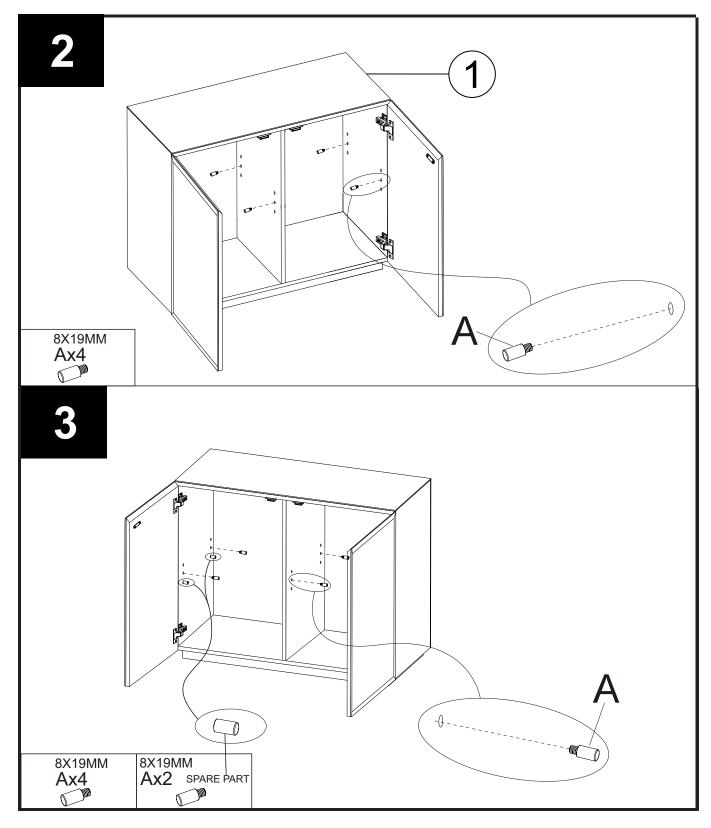


# next

## SLOANE GREY SMALL SIDEBOARD

938942

Assembly instructions

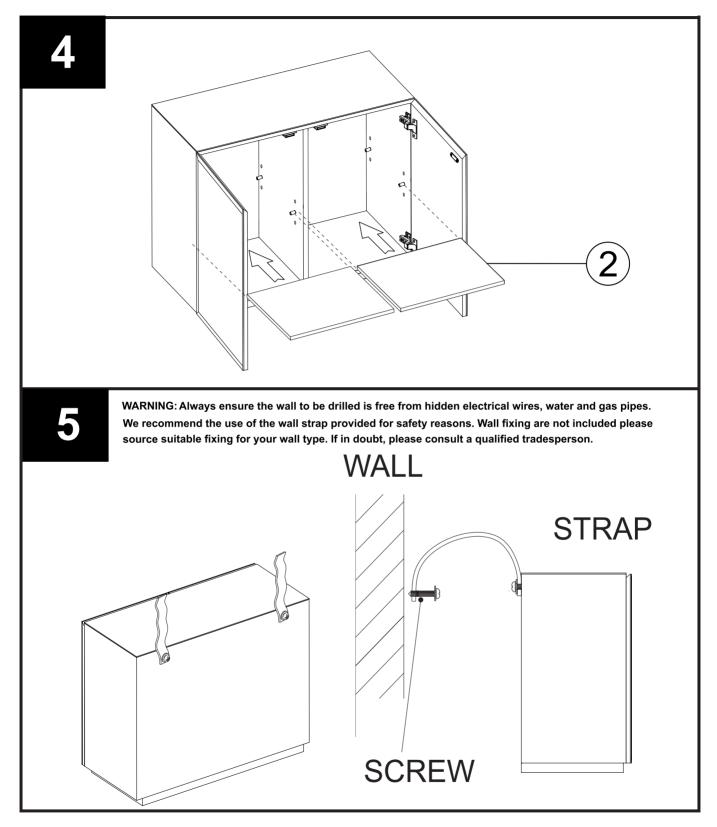


## next

## SLOANE GREY SMALL SIDEBOARD

938942

Assembly instructions





### SLOANE GREY SMALL SIDEBOARD 938942

Assembly instructions

