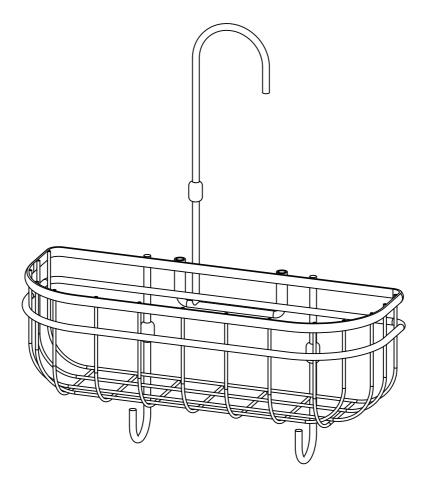


# CHROME SINGLE CADDY C09401 Assembly instructions

#### **Actual product size**

H33 × D11 × W28.5 cm



## Need Help?

With: Assembly instruction Missing or damaged parts

CALL: 0333 777 8000

**IMPORTANT - RETAIN FOR FUTURE REFERENCE** 

#### **BEFORE YOU START**

#### Warnings

We suggest you retain these instructions for future reference.

Keep fittings out of children's reach and keep children well away from construction area.

Please periodically check all fittings and re-tighten as necessary.

Unwrap all packaging materials and place the components on top of the carton box or on a clean floor toprotect it from damage.

#### Do's

We suggest you spend a short time reading through this leaflet before you start.

When you are ready to start, make sure that you have the right tools and plenty of space.

Unwrap all packaging materials and place the components on a clean surface to protect it from damage,

We recommend that the packaging is used to protect the surfaces during assembly.

Carefully check that you have all the parts before beginning assembly.

Due to the size of the product we recommend that it is assembled in the room intended for use.

Ensure the product is fully assembled as illustrated and all fixings fully tightened before use. Check fixings regularly to ensure they remain tight. Clean with soap and water only and clean the product thoroughly.

### Don'ts

When moving furniture never drag the pieces across the floor, as this will cause damage to the joints.

Apply Adhesive substrates for example, sticky tape to the product Do not use silicone based furniture polish. Silicone in furniture polishes can break down the lacquer finish.

#### Number of people required to assemble

One people are required to assemble this item.

#### Missing parts

If you are missing any fixtures and fittings for your product. Please contact our customer service team on 0333 777 8000 and they will be happy to arrange for a replacement to be sent to you free of charge.

#### Home service technicians

If you have a fault with your product, please contact our customer service team on 0333 777 8000. If you have had the product for 28 days or less you may be offered a replacement, refund or for a fully trained home service technician to visit your home to assess the fault and repair the product where possible. If you have had the product for more than 28 days we will send an independant home service technician to review and repair the product where possible and recommend further action.

#### You can write to us at

Home Customer Services Next Retail Ltd. Desford Road, Leicester, LE19 4AT

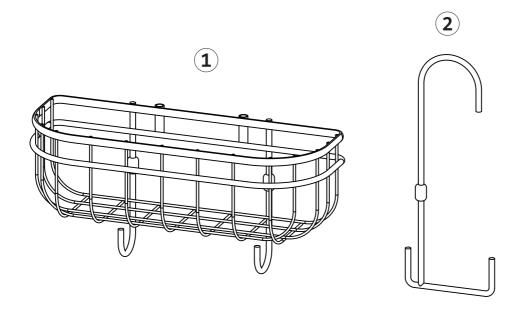
To view our full furniture range please visit www.next.co.uk



## CHROME SINGLE CADDY C09401

Assembly instructions

### **GETTING TO KNOW YOUR PRODUCT**

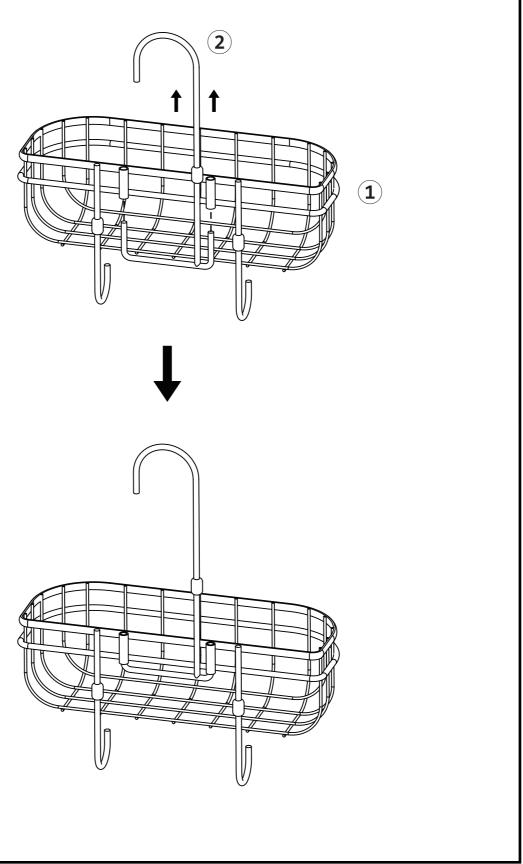


Components supplied. Please use this guide if you require replacement parts.

| Ref | Dimensions    | Visual | Qty | Ctn |
|-----|---------------|--------|-----|-----|
| 1   | 140×110×285mm |        | 1   | 1   |
| 2   | 175×5×85mm    |        | 1   | 1   |

## next

# CHROME SINGLE CADDY C09401 Assembly instructions





# CHROME SINGLE CADDY C09401

Assembly instructions

