BEFORE YOU GET STARTED...

We're confident you'll love your gorgeous new Next furniture. However, it's worth making absolutely certain before you put it all together. So, let's quickly run through these three steps:

1. COLOUR

Make sure you're happy with the colour No need to unpack everything, just check the first component.

2. PROTECTIVE PACKAGING

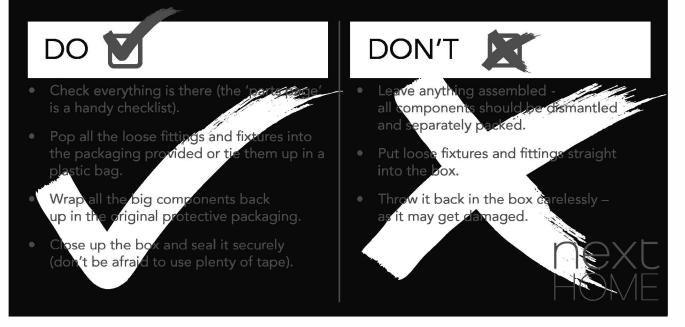
If you're happy, then it's time to get opening! Start by laying everything out on the protective packaging – this will prevent anything getting scratched.

3. PARTS PAGE

Finally, double check you have all the pieces by referencing the parts page of the instructions.

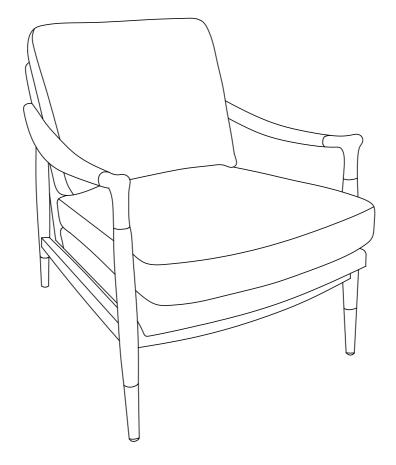
TIPS FOR RETURNS

Not completely happy with the product? No problem. We just need everything back in the original packaging, so follow the steps below and this will ensure a super-smooth returns process and no delay to your refund.



Then just give us a call on 0333 777 8999 and we'll sort out a pick up time for you.

Actual product size Chair:H86×W71×D85.5CM



Item number	Fabric composition	
4873T6	Soft Velvet Rust - New Mid Wash	100% polyester
M63147	Plush Chenille Moss Fabric - New Mid Wash	100% polyester
U34237	Tweedy Plain Light Natural - Oak Effected Leg	100% polyester
C57679	Casual Boucle Oyster - Black leg	100% polyester

IMPORTANT-RETAIN FORFURTUREREFERENCE

Need Help?

With: Assembly instructions Missing or damaged parts

CALL: 0333 777 8999

Produced in China for Next Retail Ltd. 2018 -V1

BEFORE YOU START

Warnings

We suggest you retain these instructions for future reference. Keep fittings out of children's reach and keep children well away from construction area

This product should only be used on firm level ground.

Please periodically check all fittings and re-tighten as necessary.

Please do not jump or stand on your furniture.

Avoid exposing the furniture to excessive heat or direct sunlight

as this can cause damage to the materials and deterioration of the color.

Do not use this item if components are missing or broken

This product is not suitable for outdoor use

Do's

We suggest you spend a short time reading through this leaflet before you start.

When you are ready to start, make sure that you have the right tools and plenty of space.

Unwrap all packaging materials and place the components on a clean surface to protect them from damage,

We recommend that the packaging is used to protect the surfaces during assembly

Carefully check that you have all the parts before beginning assembly. Ensure the product is fully assembled as illustrated and all fixings fully tightened before use.

Check fixings regularly to ensure they remain tight

Always wipe dry after cleaning.

Keep away from strong heat sources.

Regularly check that the protective feet on the legs are fitted before use. To clean your items, please lightly wipe with a slightly dampened cloth For leather items dust regularly with a soft cloth, preferably once a week, to keep the leather pores free from dust particles

For velvet items use a soft brush lightly dress the fabric. Lightly wipe with a slightly dampened cloth to clean.

For velvet items avoid scratching the fabric as the pile may not recover and permanently mark it.

Don'ts

Do not drag your furniture.

Do not use silicone based furniture polish. Silicone in furniture polishes can break down the lacquer finish

Never allow any kind of liquid to remain on your furniture.

Absorption can cause materials to warp or finishes to de-laminate or stain. Do not stand or lean back on your chairs.

Number of people required to assemble

We recommend one people assemble this product.



Time to assemble : 30 minutes



Missing parts

If you are missing any fixtures and fittings for your product please contact our customer service team on 0333 777 8999 and they will be happy to arrange for a replacement to be sent to you free of charge.

Home service technicians

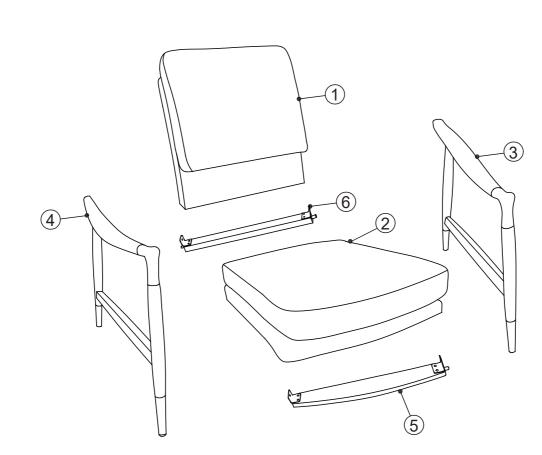
If you have a fault with your product please contact our customer service team on 0333 777 8999. If you have had the product for 28 days or less you may be offered a replacement, refund or for a fully trained home service technician to visit your home to assess the fault and repair the product where possible. If you have had the product for more than 28 days we will send an independent home service technician to review and repair the product where possible and recommend further action.

You can write to us at

Home Customer Services Next Retail Ltd, Desford Road, Leiceste r, LE19 4 AT

To view our full furniture range please visit www.next.co.uk

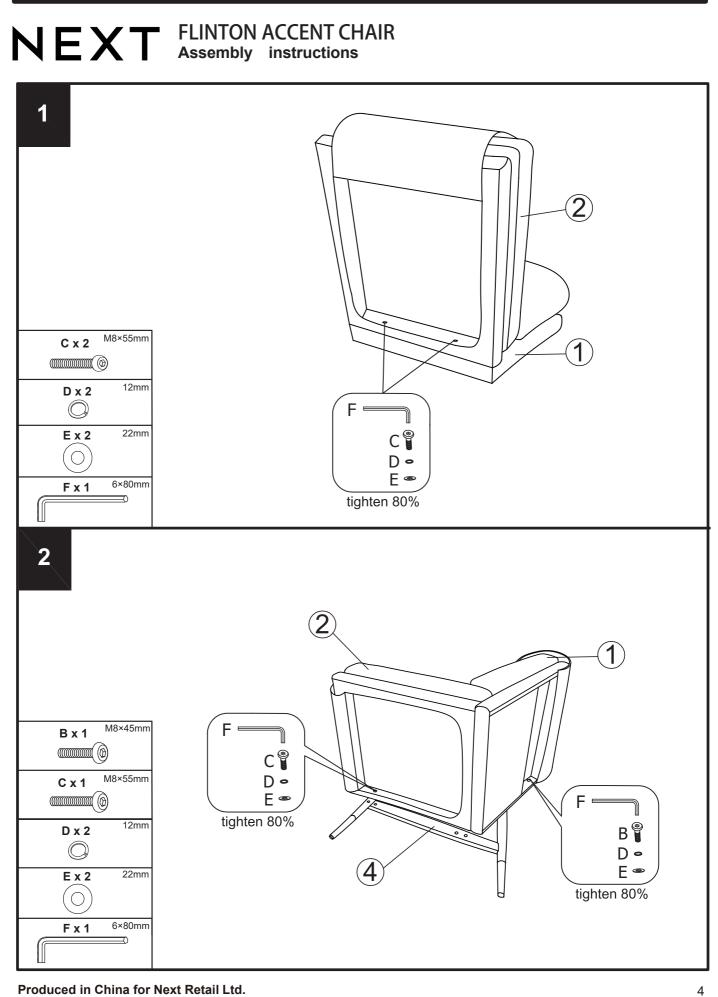
GETTING TO KNOW YOUR PRODUCT



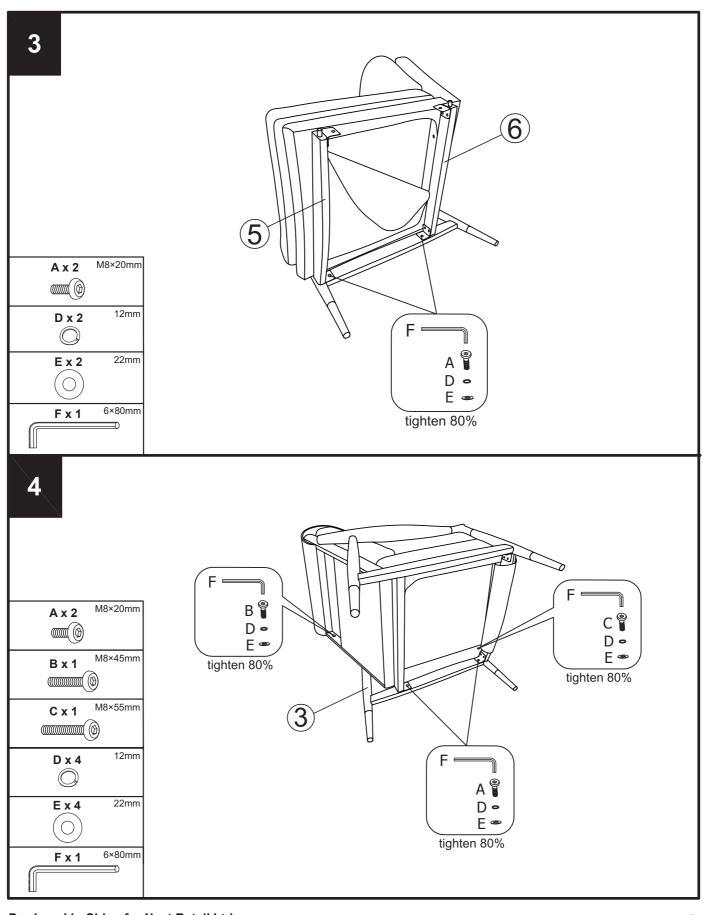
Components supplied. Please use this guide if you require replacement parts.

Ref	Dimension	Visual	Qty	Ref	Dimension	Visual	Qty
1	Back H64xW59xD23CM		1	5	Front log 61*8*6CM		1
2	Seat H21xW59.5xD62CM		1	6	Rear log 61x4.5x7CM	¢=	1
3	Left Leg 78*63*7.5CM		1				
4	Right Leg 78*63*7.5CM		1				

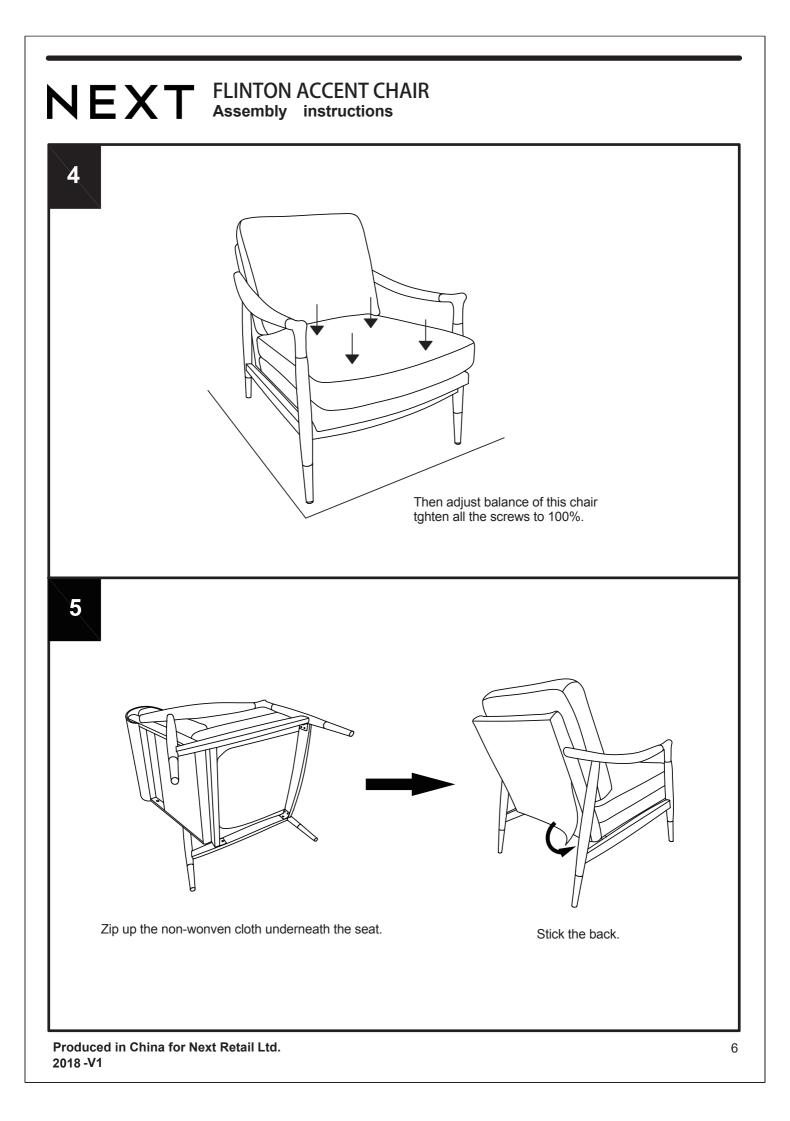
				mm 10 20 30 40 50 60 70 80 90 100 110 120 130				
Ref	Dimension	Qty	Spare					
A	M8 x 20mm	4	1					
в	M8 x 45mm	2	1					
с	M8 x 55mm	4	1					
D	12 mm	10	1					
E	22 mm	10	1					
F	6 x 80 mm	1	0	$\begin{array}{ $				
Prod	Produced in China for Next Retail Ltd.							



Produced in China for Next Retail Ltd. 2018 -V1



Produced in China for Next Retail Ltd. 2018 -V1



Actual product size Chair:H86×W71×D85.5CM

CAUTION: Maxium weight capacity of this bench is 260kg.

